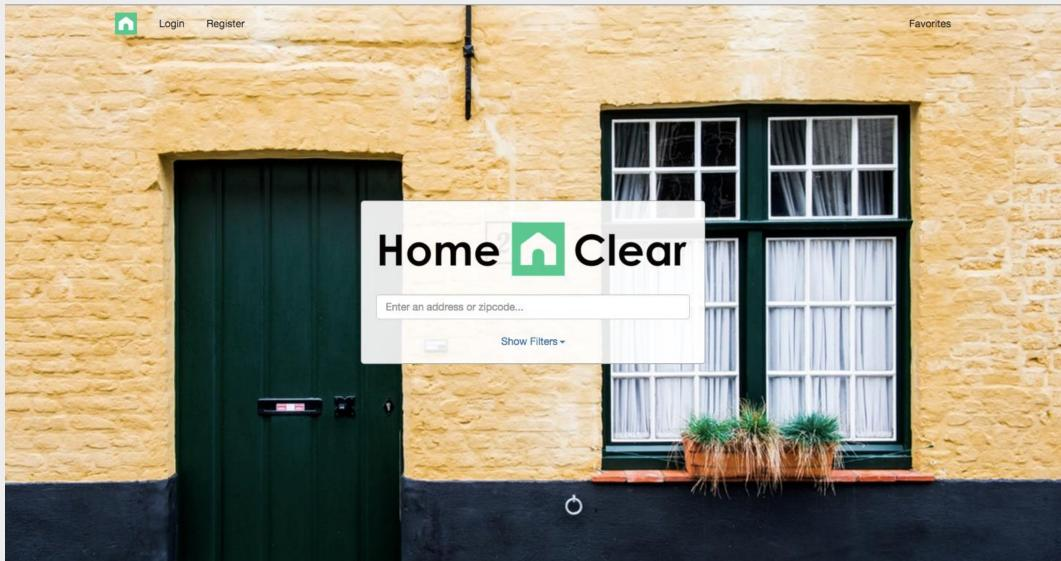
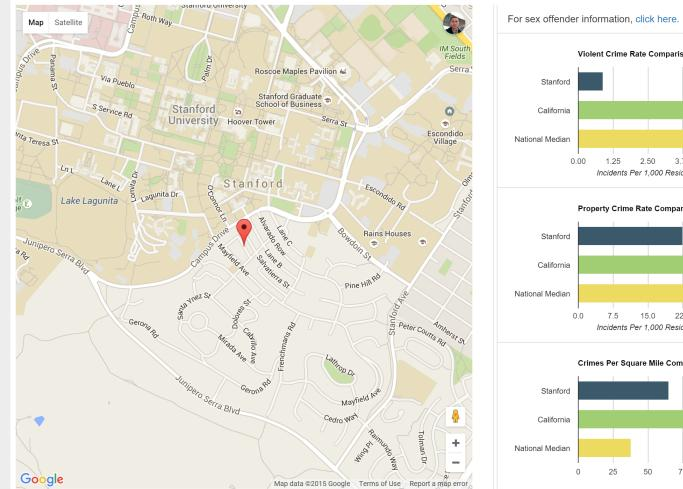
# Home Clear

## Bringing Transparency to Real Estate

#### Overview

We cut through the fog of misinformation by aggregating data relevant to a home and presenting it to you in a clear intuitive fashion.



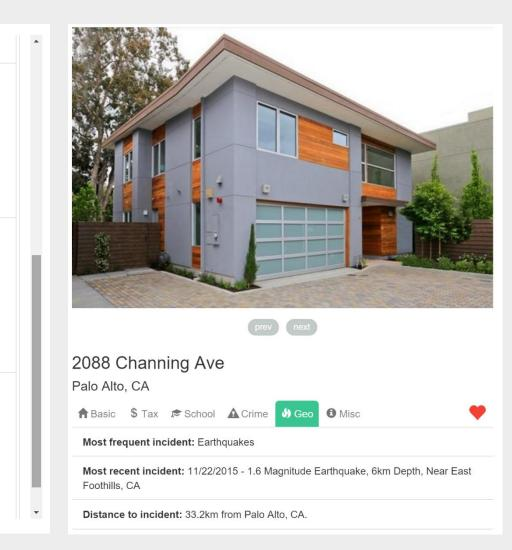


olent Crime Rate Compa

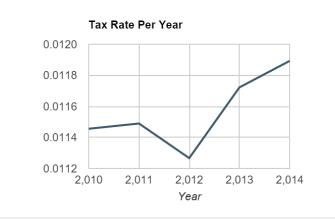
2 50 3 75

15.0

22.5



🕈 Basic 💲 Tax 🔊 School 🛕 Crime 🚯 Geo 🚯 Misc		
Year	Property Tax	Tax Assessment
2014	\$4,893	\$411,427
2013	\$4,801	\$409,568
2012	\$4,524	\$401,538
2011	\$4,523	\$393,666
2010	\$4,476	\$390,725

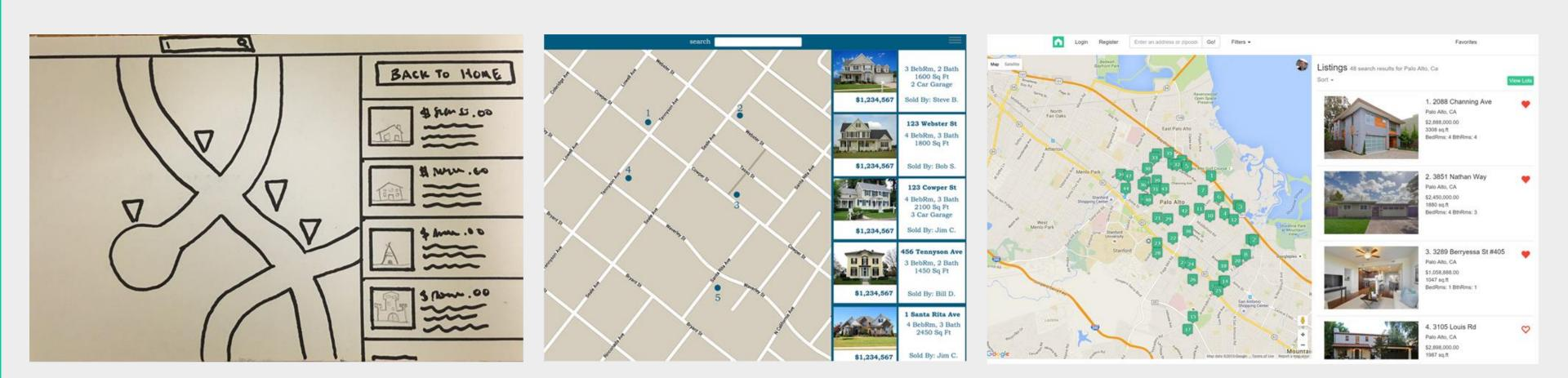


Tax Information Analyze the tax evaluation of your future home

### Crime Statistics

Compare your future home with state and national crime rates

Geographic Data See information on geographic concerns for your future home



#### Design Iteration of Listings View: From Lo fi to High Fi

#### Alexei Bastidas. Austin Connelly. John Valentine hci.stanford.edu/courses/cs147/2015/au/projects/mobility/homeclear

